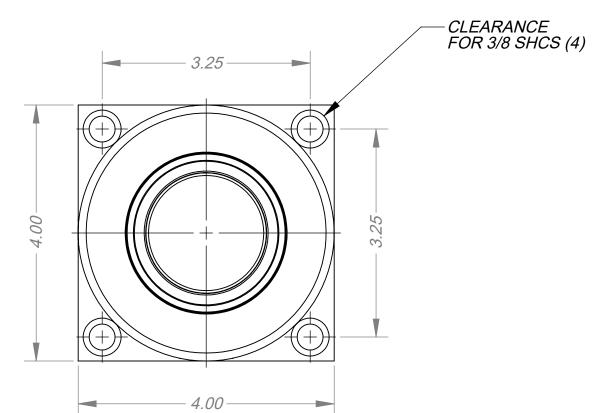
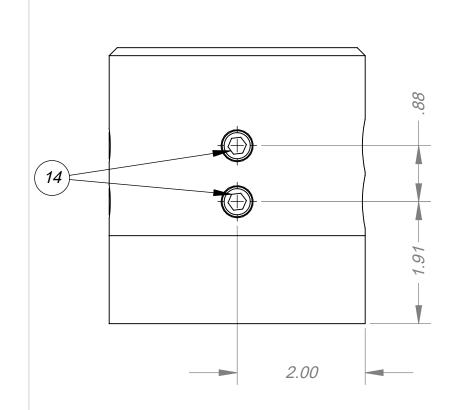
THIS DOCUMENT AND ITS CONTENTS ARE THE PROPERTY OF LEXAIR, INC. THEY ARE FURNISHED TO YOU ON THE FOLLOWING CONDITIONS: NO RIGHT OR LICENSE IN RESPECT OF THIS DOCUMENT OR ITS CONTENTS IS GIVEN OR WAIVED IN SUPPLYING THE DOCUMENT TO YOU. THIS DOCUMENT OR ITS CONTENTS ARE NOT TO BE USED OR TREATED IN ANY MANNER INCONSISTENT WITH THE RIGHTS OF LEXAIR, INC. OR TO ITS DETRIMENT AND ARE NOT TO BE COPIED, REPRODUCED. OR DISCLOSED OF, EXCEPT WITH ITS PRIOR WRITTEN CONSENT.

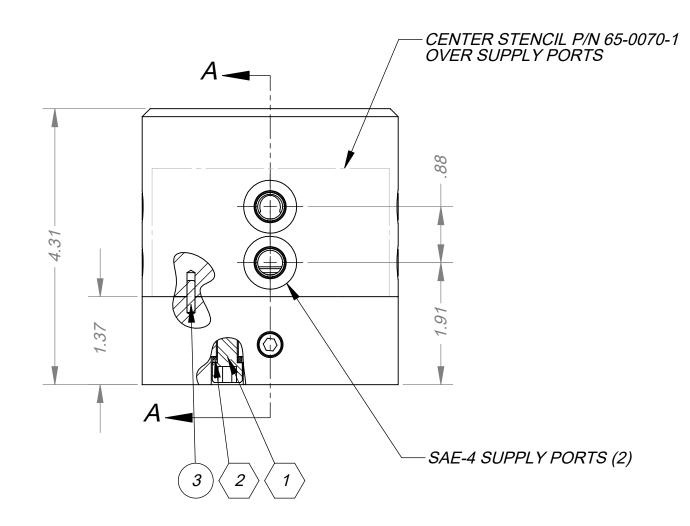


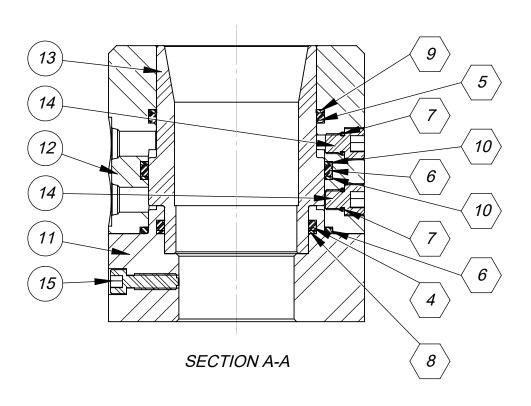
ITEM NO.	PART NUMBER	DESCRIPTION	QTY.
1	01-2046-8	SCREW, SHC, 5/16-18 X 1.50	8
2	01-2059	WASHER, LOCK, STEEL, 5/16	8
3	01-2302	PIN, DOWEL, 1/8 X 1/2, ALLOY	1
4	04-01-228	70 DURO, BUNA O-RING, #228	1
5	04-01-230	O-RING, BUNA, -230	1
6	04-01-232	O-RING, BUNA, -232	2
7	04-01-902	O-RING, BUNA, -902	6
8	04-31-228	BACKUP RING, BUNA, -228	1
9	04-31-230	BACKUP RING, BUNA, -230	1
10	04-31-232	BACKUP RING, BUNA, -232	2
11	65-0059	BASE, CC, 16C	1
12	65-0060	BODY, CC, 16C	1
13	65-0061	PISTON, CC, 16C	1
14	65-0065	PLUG, PRESSURE, CC	6
15	65-0067	LOCK PIN, CC, 16C	1

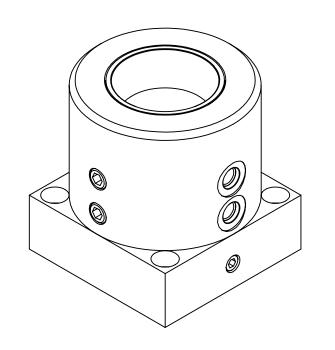
C65302 **REVISIONS**

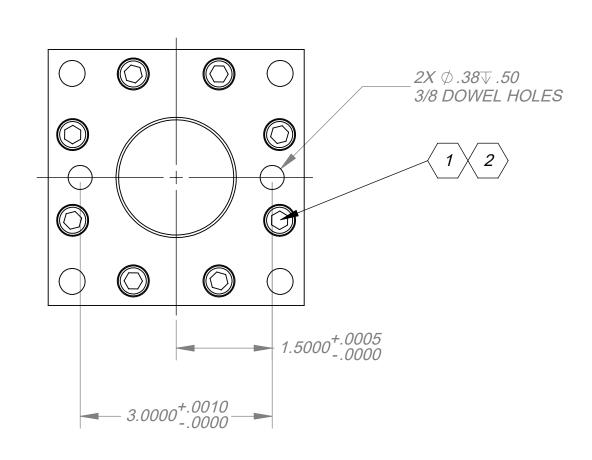
ECL-17024 REMOVED 5000 PSI FROM DESCRIPTION











MAX PRESSURE 3500 PSI.

APPROX. RADIAL CLAMPING FORCE = 5.31 X PRESSURE.

3. ITEMS SHOWN IN HEX BALLOONS ARE INCLUDED IN REPAIR KIT 65-0082.

2025 Mercer RD, Lexington, Kentucky 40511

						ECL: 9	ECL: 99147 06-23-99 MBR		
Tolerances Unless Otherwise Specified: TYPE FINISHED AS CAST			MATERIAL SPEC.		PC. NO. 65302				
DEC .00 DEC .000 FRACTIONAL ANGLES	± .015 ± .005 ± 1/64 ± 1/2°	± .030 ± .010 ± 1/32 ± 1°	PROCESS SPEC.			MADE FROM SEE B.O.M.			
COLLET ASSEMBLY		SER,	16C			CAD FILE	65302 65302.drw		
7/Lex	air, l	Inc.,	DRAWN MBR	CHECKED TPO	APRVD. <i>MFM</i>	SHEET NO.	1 of 1	OUEETO	

06-04-99 06-04-99 06-04-99 APPROX. WT. 12.304 LBS

SHEETS